PERFORMANCE HAS A NAME





Cummins

FOR A WORLD THAT'S ALWAYS ON"

PERFORMANCE HAS A NAME

The X15 Performance Series engine is an undisputed leader in its class, delivering power, machine capability and productivity to operators globally. The X15 is tailored to your machine, responding precisely when you need it to and maximizing productivity, even in the toughest conditions.



X15 PERFORMANCE SERIES FOR OFF-HIGHWAY APPLICATIONS

LESS EMISSIONS

- Engine and aftertreatment system optimized for maximum capability with the lowest emissions
- High SCR NOx conversion efficiency
- DPF removes 99% of all PM emissions
- Switchback aftertreatment system is flexible and easy to install



MORE PERFORMANCE

- Delivers up to 503 kW/675 hp power with 2778 Nm torque with best in class operating costs
- Supports machines needing higher-speed power delivery
- High torque available from 1200 rpm drives machine productivity improvements
- Low-end torque capability delivers transient performance benefits

LESS FUEL USAGE

- Less fuel consumption and noise
- Fully integrated components for maximum optimization

MORE RELIABILITY

- Expert fault recommendations through Connected Diagnostics™
- Remote monitoring that extends engine life and reduces downtime

MORE PROVEN

- Award winning VGT[™] Turbocharger
- XPI fuel system
- Proven DOC, SCR and DPF technology

MORE GLOBAL

- Common products across emissions levels and locations
- Certified to both EU Stage V and EPA Tier 4
 Final emissions standards
- Also available at Tier 3 / Stage IIIA without aftertreatment

LESS COST OF OPERATION



+



1968 / 1452 @ 1400

\$

Less To Maintain

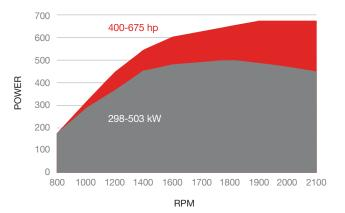
More Uptime

Less

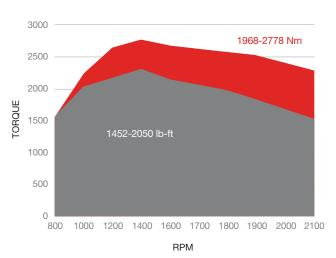
Power kW / HP	Peak Torque - N•m / Ib-ft @ rpm
503 / 675	2778 / 2050 @ 1400
485 / 650	2778 / 2050 @ 1400
470 / 630	2778 / 2050 @ 1400
466 / 625	2779 / 2050 @ 1400
447 / 600	2779 / 2050 @ 1400
429 / 575	2645 / 1950 @ 1400
410 / 550	2373 / 1750 @ 1400
399 / 535	2645 / 1950 @ 1400
391 / 525	2373 / 1750 @ 1400
373 / 500	2169 / 1600 @ 1400
352 / 472	2305 / 1700 @ 1400
336 / 450	2305 / 1700 @ 1400

Additional ratings may be available; contact your distributor for more information.

POWER



TORQUE





298 / 400

ANY CUSTOMER, ANY QUESTION, ANY CHANNEL, ANY TIME.

Cummins Care is not a typical call center. We are a solutions center helping to prevent issues, provide answers quickly and reimburse accurately. We are your connection to a whole new level of customer service, to support and deliver faster personal attention with rapid results. From the moment you engage Cummins Care, you will have access to a Cummins expert with specialized skill sets, experience and in-depth knowledge to take care of your needs.

- CUSTOMER SERVICE
- **WARRANTY ASSISTANCE**
- **TECHNICAL SUPPORT**
- **CONNECTED SERVICE**

We are experts with advanced technology to make your life easier while providing a seamless support experience.

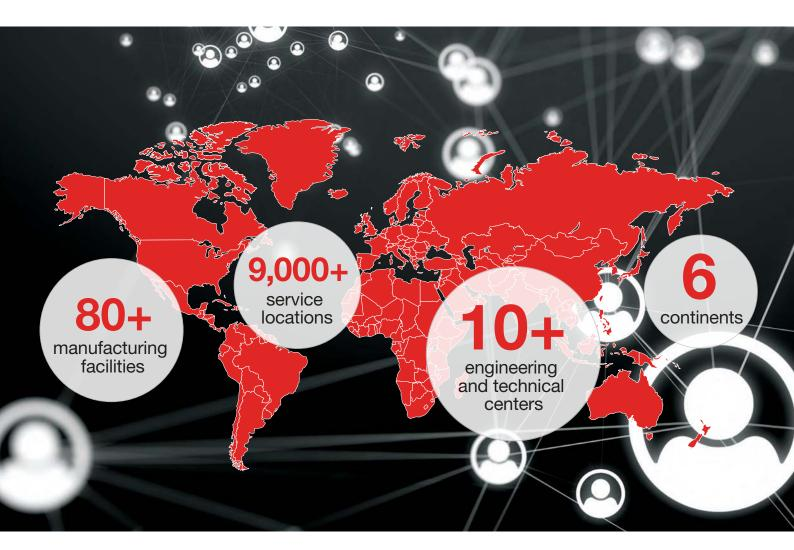
Contact us at care.cummins.com or:

Europe - 00 8000 286 6467

North America - 1-800-CUMMINS (1-800-286-6467)

GLOBAL SUPPORT NETWORK

CUMMINS' GLOBAL FOOTPRINT OF ENGINEERING, MANUFACTURING, AND SERVICE LOCATIONS MEANS WE ARE WHERE OUR CUSTOMERS NEED US TO BE.



TO FIND OUT MORE, CONTACT YOUR LOCAL DEALER OR DISTRIBUTOR VIA CUMMINS.COM/LOCATOR



Cummins Inc. Box 3005 Columbus, IN 47202-3005 U.S.A.

cummins.com

Bulletin 6303319 Produced in U.K. 10/21 @2021 Cummins Inc.